22 November 2024

Ringgit Weekly Outlook

Cautious sentiment persists amid geopolitical uncertainty and reserved Fed outlook

Fundamental Overview

- Despite the USD index trading stronger close to the 107.0 level, the ringgit appreciated slightly, trading within the 4.46–4.48 range against the USD. This resilience may partly reflect FX intervention and the repatriation of overseas funds. However, the negative yield differential between the 10-year MGS and UST widened to -60.0 bps, compared to -37.0 bps a month ago, prompting RM1.5b in net foreign outflows from Malaysian debt market. Meanwhile, investors continue to favour USD-long positions as the probability of a December rate cut dropped to ~60.0% from ~80.0% last week, reflecting signs of US economic resilience.
- While the USD faces risks of a technical correction, a significant retracement is unlikely in the near term. The greenback remains supported by factors such as the repricing of US rates, speculative positioning ahead of Trump 2.0, and safe-haven demand from heightened geopolitical tensions, particularly the Russia-Ukraine conflict. With no significant domestic catalysts on the horizon, the ringgit is likely to be influenced by external factors. Key market focus areas include US core PCE inflation data and the FOMC minutes. Signals reinforcing the "no urgency to cut rates" narrative could push the ringgit closer to the 4.50/USD threshold.

Technical Analysis

- With the RSI nearing overbought levels, USDMYR may see a slight pull back, likely consolidating around 4.470.
- While a technical correction is probable, the lack of domestic catalysts and continued safe-haven demand for the USD could keep the pair trading within the (S1) 4.467 and (R1) 4.483 range.

Table 1: Currency Outlook

Long Term*								
	Q3-24	Q4-24F	Q1-25F	Q2-25F	Q3-25F	Q4-25F	Trend	
USDMYR	4.124	4.567	4.571	4.530	4.490	4.449	A	

Short Term (Technical)								
	RSI (7)	EMA (5)	R1	R2	S1	S2	Trend	
USDMYR	69.976	4.470	4.483	4.489	4.467	4.457	•	

Signal for USD Trend = ▲ Bullish — Neutral ▼ Bearish

*F=Forecasts for end of period

Source: Kenanga Research, Bloomberg

RSI (7): 7-day Relative Strength Index

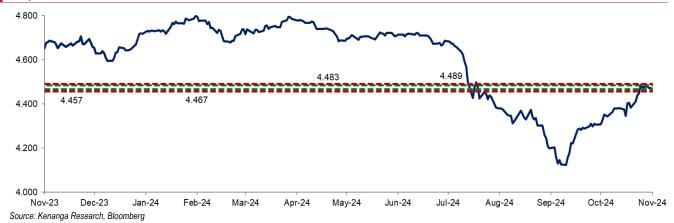
Measures the speed and magnitude of a security's recent price changes to evaluate overvalued or undervalued conditions. A reading of 80 or above indicates an overbought situation while a reading of 20 or below indicates an oversold condition.

EMA (5): 5-day Exponential Moving Average

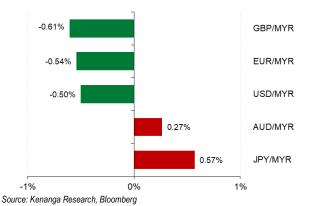
EMA gives more weight to the most recent periods, places more emphasis on what has been happening lately. Old data points retain a multiplier even if they are outside of the selected data series length.

$$EMA = (P \times \alpha) + [Previous EMA \times (1 - \alpha)]$$

Graph 1: USDMYR Trend



Graph 2: Weekly Core Pairs' Performance



Graph 3: Weekly Regional Peers' Performance

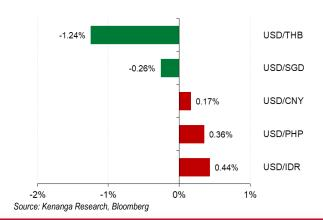


Table 2: Performance of Core Pairs

Currencies	02/01/24 YTD	21/11/23 Last Year	21/10/24 Last Month	14/11/24 Last Week	21/11/24 Yesterday	ytd (%)	yoy (%)	mom (%)	wow (%)
			MYR						
USDMYR	4.606	4.653	4.307	4.486	4.463	-3.10%	-4.09%	3.61%	-0.50%
AUDMYR	3.142	3.054	2.878	2.900	2.907	-7.47%	-4.82%	1.00%	0.27%
GBPMYR	5.857	5.836	5.608	5.677	5.643	-3.67%	-3.30%	0.62%	-0.61%
EURMYR	5.073	5.092	4.672	4.719	4.694	-7.48%	-7.83%	0.46%	-0.54%
JPYMYR	3.251	3.153	2.872	2.874	2.891	-11.08%	-8.33%	0.64%	0.57%
SGDMYR	3.482	3.483	3.280	3.330	3.324	-4.54%	-4.57%	1.33%	-0.19%
		ASEAN 5	+ CNY + JPY						
USDIDR	15470	15440	15504	15862	15931	2.98%	3.18%	2.75%	0.44%
USDTHB	34.151	35.191	33.461	35.109	34.672	1.53%	-1.47%	3.62%	-1.24%
USDSGD	1.323	1.336	1.313	1.348	1.344	1.59%	0.59%	2.40%	-0.26%
USDPHP	55.665	55.372	57.558	58.785	58.995	5.98%	6.54%	2.50%	0.36%
USDCNY	7.143	7.141	7.121	7.227	7.239	1.35%	1.38%	1.67%	0.17%
USDJPY	141.650	147.580	149.950	156.060	154.400	9.00%	4.62%	2.97%	-1.06%
			USD						
EURUSD	1.101	1.095	1.085	1.051	1.052	-4.42%	-3.87%	-3.01%	0.10%
GBPUSD	1.270	1.254	1.302	1.264	1.263	-0.50%	0.71%	-2.99%	-0.08%
AUDUSD	0.682	0.657	0.668	0.646	0.651	-4.47%	-0.88%	-2.54%	0.80%

Source: Kenanga Research, Bloomberg

Table 3: Upcoming Major Data Release And Policy Announcement for the Week

Date	Country	Indicator	Previous	Consensus/Forecast
26/11/2024	US	S&P/Case-Shiller Home Price (SEP)	-0.3% MoM	N/A
26/11/2024	US	New Home Sales (OCT)	0.738m	0.722m
27/11/2024	US	FOMC Minutes	N/A	N/A
27/11/2024	US	Core PCE Price Index (OCT)	0.3% MoM	0.3% MoM
27/11/2024	US	Durable Goods Orders (OCT)	-0.8% MoM	0.5% MoM
27/11/2024	US	GDP Growth Rate 2nd Estimate (Q3)	3.0% QoQ	2.8% QoQ
27/11/2024	US	Personal Income (OCT)	0.3% MoM	0.3% MoM
27/11/2024	US	Personal Spending (OCT)	0.5% MoM	0.4% MoM

Source: Kenanga Research, Trading Economics, Bloomberg

For further information, please contact:

Wan Suhaimie Wan Mohd Saidie Head of Economic Research wansuhaimi@kenanga.com.my Muhammad Saifuddin Sapuan Economist saifuddin.sapuan@kenanga.com.my Afiq Asyraf Syazwan Abd. Rahim Economist afigasyraf@kenanga.com.my

Nurul Hanees Hairulkama Economist nurulhanees@kenanga.com.my

This document has been prepared for general circulation based on information obtained from sources believed to be reliable, but we do not make any representations as to its accuracy or completeness. Any recommendation contained in this document does not have regard to the specific investment objectives, financial situation and the particular needs of any specific person who may read this document. This document is for the information of addressees only and is not to be taken in substitution for the exercise of judgement by addressees. Kenanga Investment Bank Berhad accepts no liability whatsoever for any direct or consequential loss arising from any use of this document or any solicitations of an offer to buy or sell any securities. Kenanga Investment Bank Berhad and its associates, their directors, and/or employees may have positions in, and may affect transactions in securities mentioned herein from time to time in the open market or otherwise, and may receive brokerage fees or act as principal or agent in dealings with respect to these companies. Kenanga Investment Bank Berhad being a full-service investment bank offers investment banking products and services and acts as issuer and liquidity provider with respect to a security that may also fall under its research coverage.

Published by:

KENANGA INVESTMENT BANK BERHAD (15678-H)

Level 17, Kenanga Tower, 237, Jalan Tun Razak, 50400 Kuala Lumpur, Malaysia

Telephone: (603) 2172 0880 Website: www.kenanga.com.my E-mail: research@kenanga.com.my

